Chinese Made Easy (Books 1-7) adopts a unique approach to teaching Chinese as a foreign/second language. The teaching approach adapts widely-accepted foreign language teaching theories to the teaching of the Chinese language.

This series is designed for young students taking exams such as SAT II, IGCSE, IB, HSK, or for those students who are starting to learn Chinese on their own. Here is a table for reference:

Books 1-3 IGCSE Foreign Language (UK)

Books 1-4 HSK Levels 1-4 (China)

IGCSE Second Language (UK), HSK Levels 1-5 (China)

HSK Level 6 (China), IB BS Level (four skills), IB BH (oral and written) Books 6-7

This series will introduce approximately 1800 characters.

The textbook and workbook are separate for books 1-4, and are combined for books 5-7.

#### Topics explored in the series

- Personal introduction
- · Appearance and personality
- School subjects and facilities
- Social relationships
- Food and health
- Entertainment and tourism
- Communication and media
- Environment
- Technology
- · Customs, traditions and festivals
- Chinese geography and history

#### The series includes

- . Textbook, Workbook, Teacher's book, word cards, picture cards, additional exercises, reading materials and digital resources.
- · Audio recordings of new words, texts, rhymes and listening exercises are available for download from the publisher's website.

#### Topics of Book 2

- · House and rooms
- Appearance
- · Articles in the house
- Hobbies
- · Daily articles and accessories

- Making appointments Holiday plans
- Food and drinks · Seasons and weather
- School facilities

Illness

School subjects

Pets

- · Daily routine
- Neighbourhood

#### The course features

- A wide variety of texts and practice materials
- Up-to-date topics relevant to young students' lives
- Careful pacing for gradual progress in language skills
- . Clearly focused goals for each unit
- · Practical tasks and activities to practise using the language
- · Regular consolidation and reinforcement of learning
- · Language materials presented in a fun and interesting way
- Clear and colourful page design
- · Both simplified and traditional Chinese script in the vocabulary list

#### About the authors

- . Ms. Yamin Ma has an M.Ed. in Curriculum Design and Instruction from Queen's University, Canada.
- Ms. Xinying Li holds a postgraduate diploma in Applied Linguistics from Tsinghua University, China.
- . Both authors have teaching experience in China and abroad, and are currently teaching Chinese in an international school in Hong Kong.

#### Other books in the same series

Chinese Made Easy for Kids, Books 1-4 (for primary school students)

Please scan the QR code or visit our website ( www.chinesemadeessy.com download/CME/) to download the recording



http://www.jointpublishing.com

三联书店(香港)有限公司 Joint Publishing (H.K.) Co., Ltd.
















经松学汉语

Yamin Ma Xinying Li

CIMIE

3rd Edition

#### 简介

- 《轻松学汉语》系列(第三版)是一套专门为 汉语作为外语/第二语言学习者编写的国际汉语 教材,主要适合小学高年级学生、中学生使用, 同时也适合大学生使用。
- 本套教材旨在帮助学生奠定扎实的汉语基础; 培养学生在现实生活中运用准确、得体的语言, 有逻辑、有条理地表达思想和观点。这个目标 是通过语言、话题和文化的自然结合,从词汇、 语法等汉语知识的学习及听、说、读、写四项 语言交际技能的训练两个方面来达到的。
- 本套教材遵循汉语的内在规律。其教学体系的设计是开放式的,教师可以采用多种教学方法,包括交际法和任务教学法。
- 本套教材共七册,分为两个阶段:第一册至第四册是第一阶段,第五册至第七册是第二阶段。
   第一册至第四册课本和练习册是分开的,而第五册至第七册课本和练习册合并为一本。
- 本套教材包括:课本、练习册、教师用书、词卡、 图卡、补充练习、阅读材料和电子教学资源。

#### 课程设计

#### 教材内容

- 课本综合培养学生的听、说、读、写技能,提高他们的汉语表达能力和学习兴趣。
- 练习册是配合课本编写的,侧重学生阅读和写作能力的培养。其中的阅读短文也可以用作写作范文。
- 教师用书为教师提供了具体的教学建议、课本和练习册的练习答案以及单元测试卷。
- 阅读材料题材丰富、原汁原味,旨在培养学生的语感,加深学生对中国社会和中国文化的了解。

#### INTRODUCTION

- The third edition of "Chinese Made Easy" is written for primary 5 or 6 students and secondary school and university students who are learning Chinese as a foreign/second language.
- The primary goal of the 3rd edition is to help students establish
  a solid foundation of vocabulary, grammar, knowledge of
  Chinese and communication skills through natural and
  graduate integration of language, content and culture. The
  simultaneous development of listening, speaking, reading and
  writing is especially emphasized. The aim is to help students
  develop skills to communicate in Chinese in authentic contexts
  and express their viewpoints appropriately, precisely, logically
  and coherently.
- The unique characteristic of the 3rd edition is that the programme allows the teacher to use a combination of various effective teaching approaches, including the Communicative Approach and the task-based approach, while taking into account the Chinese language system.
- The 3rd edition consists of seven books and in two stages.
   The first stage consists of books 1 through 4 (the textbook and the workbook are separate), and the second stage consists of books 5 through 7 (the textbook and the workbook are combined).
- The "Chinese Made Easy" series includes Textbook, Workbook, Teacher's book, word cards, picture cards, additional exercises, reading materials and digital resources.

#### **DESIGN OF THE SERIES**

#### The series includes

- The textbook is designed to help students develop the four language skills simultaneously: listening, speaking, reading and writing. The textbook plays an important role in helping students develop their communication skills and enhance their interest in learning Chinese.
- In order to support the textbook, the workbook is designed to help the students develop their reading and writing skills.
   Engaging reading passages also serve as exemplar essays.
- The Teacher's Book provides suggestions on how to use the series, answers to exercises and end of unit tests.
- Authentic reading materials that cover a wide range of subjects help the students develop a feel for Chinese, while deepening their understanding of contemporary China and the Chinese culture.

#### 教材特色

- 考虑到社会的发展、汉语学习者的需求以及教学方法的变化,本套教材对第二版内容做了更新和优化。
- ◇课文的主题是参考 IGCSE 考试、AP 考试、 IB 考试等最新考试大纲的相关要求而定的。 课文题材更加贴近学生生活。课文体裁更加丰富多样。
- ◇生词的选择参考了IGCSE 考试、IB 考试及 HSK 等考试大纲的词汇表。所选生词使用 频率高、组词能力强,且更符合学生的交 际及应试需求。此外还吸收了部分由社会 的发展而产生的新词。
- 语音、词汇、语法、汉字教学都遵循了汉 语的内在规律和语言的学习规律。
- ◇语音练习贯穿始终。每课的生词、课文、 韵律诗、听力练习都配有录音,学生可以 聆听、模仿。拼音在初级阶段伴随汉字一 起出现。随着学生汉语水平的提高,拼音 逐渐减少。
- ◇通过实际情景教授常用的口语和书面语词 汇。兼顾字义解释生词意思,利用固定搭 配讲解生词用法,方便学生理解、使用。 生词在课本中多次复现,以巩固、提高学 习效果。
- ◇强调系统学习语法的重要性。语法讲解简明直观。语法练习配有大量图片,让学生 在模拟真实的情景中理解和掌握语法。
- ◇注重基本笔画、笔顺、汉字结构、偏旁部 首的教学,让学生循序渐进地了解汉字构 成。练习册中有汉字练习,帮学生巩固所 学。
- 全面培养听、说、读、写技能,特别是口语和书面表达能力。
- ◇由听力入手导入课文。
- ◇设计了多样有趣的口语练习,如问答、会话、采访、调查、报告等。

#### The characteristics of the series

- Since the 2nd edition, "Chinese Made Easy" has evolved to take into account social development needs, learning needs and advances in foreign language teaching methodology.
- ◇ Varied and relevant topics have been chosen with reference to the latest syllabus requirements of: IGCSE Chinese examinations in the UK, AP Chinese exams in the US, and Language B Chinese exams from the IBO. The content of the texts are varied and relevant to students and different styles of texts are used in this series.
- ♦ In order to meet the needs of students' communication in Chinese and prepare them for the exams, the vocabulary chosen for this series is not only frequently used but also has the capacity to form new phrases. The core vocabulary of the syllabus of IGCSE Chinese exams, IB Chinese exams and the prescribed vocabulary list for HSK exams has been carefully considered. New vocabulary and expressions that have appeared recently due to language evolution have also been included.
- The teaching of pronunciation, vocabulary, grammar and characters respects the unique Chinese language system and the way Chinese is learned.
- Audio recordings of new words, texts, rhymes and listening exercises are available for students to listen and imitate with a view to improving pronunciation. Pinyin appears on top of characters at an early stage and is gradually removed as the student gains confidence.
- Vocabulary used in practical situations in both oral and written form is taught within authentic contexts. In order for the students to better understand and correctly apply new words, the relevant meaning of each character is introduced. The fixed phrases and idioms are learned through sample sentences. Vocabulary that appears in earlier books is repeated in later books to reinforce and consolidate learning.
- The importance of learning grammar systematically is emphasized. Grammatical rules are explained in a simple manner, followed by practice exercises with the help of ample illustrations. In order for the students to have a better understanding of and achieve mastery over grammatical rules, authentic situations are provided.
- In order for the students to understand the formation of characters, this series stresses the importance of teaching basic strokes, stroke order, character structures and radicals. To consolidate the learning of characters, character-specific exercises are provided in the workbook.
- The development of four language skills, especially productive skills (i.e. speaking and writing) is emphasized.
- ♦ Each text is introduced through a listening exercise.
- Varied and engaging oral tasks, such as questions and answers, conversations, interviews, surveys and oral presentations are designed.

- ◇提供了大量阅读材料,内容涵盖日常生活、 社会交往、热门话题等方面。
- ◇安排了电邮、书信、日记等不同文体的写 作训练。
- 重视文化教学,形成多元文化意识。
- ◇随着学生汉语水平的提高,逐步引入更多 对中国社会、文化的介绍。
- ◇练习册中有较多文化阅读及相关练习,使 文化认识和语言学习相结合。
- 在培养汉语表达能力的同时,鼓励学生独立思考和批判思维。

#### 课堂教学建议

- 本套教材第一至第四册,每册分别要用大约 100 个课时完成。第五至第七册,难度逐步加大,需要更多的教学时间。教师可以根据学生的汉语水平和学习能力灵活安排教学进度。
- 在使用本套教材时,建议教师:
- ◇带领学生做第一册课本中的语音练习。鼓励学生自己读出新的生词。
- ◇强调偏旁部首的学习。启发学生通过偏旁 部首猜生字的意思。
- ◇讲解生词中单字的意思。遇到不认识的词语,引导学生通过语境猜词义。
- ◇借助语境展示、讲解语法。
- ◇把课文作为写作范文。鼓励学生背诵课文, 培养语感。
- ◇根据学生的能力和水平,调整或扩展某些 练习。课本和练习册中的练习可以在课堂 上用,也可以让学生在家里做。
- ◇展示学生作品,使学生获得成就感,提高 自信心。
- ◇创造机会,让学生在真实的情景中使用汉 语,提高交际能力。

- ♦ Reading materials are chosen with the students in mind and cover relevant topics taken from daily life.
- ♦ Composition exercises ensure competence in different text types such as E-mails, letters, diary entries and etc.
- In order to foster the students' multi-cultural awareness, the teaching of Chinese cultural elements is emphasized.
- As students' Chinese language skills increase, an effort has been made to introduce more about contemporary China and Chinese culture.
- Plenty of reading materials and related exercises are available in the workbook, so that language learning can be interwoven with cultural awareness.
- While cultivating the ability of language use in Chinese, this series encourages students to think independently and critically.

#### **HOW TO USE THIS SERIES**

- Each of the books 1, 2, 3 and 4 covers approximately 100 hours of class time. The difficulty level of Books 5, 6 and 7 increases and thus the completion of each book will require more class time. Ultimately, the pace of teaching depends on the students' level and ability.
- Here are some suggestions as how to use this series. The teachers should:
- Go over with the students the phonetics exercises in Book 1, and at a later stage, the students should be encouraged to pronounce new pinyin on their own.
- Stress the importance of learning radicals, and encourage the students to guess the meaning of a new character by applying their understanding of radicals.
- ♦ Explain the meaning of each character, and guide the students to guess the meaning of a new phrase using contextual clues.
- ♦ Demonstrate and explain grammatical rules in context.
- ♦ Use the texts as sample essays and encourage the students to recite them with the intention of developing a feel for the language.
- Modify or extend some exercises according to the students' levels and ability. Exercises in both textbook and workbook can be used for class work or homework.
- Display the students' works with the intention of fostering a sense of success and achievement that would increase the students' confidence in learning Chinese.
- ♦ Provide opportunities for the students to practise Chinese in authentic situations in order to improve confidence and fluency.

Yamin Ma June 2014, Hong Kong

马亚敏 2014年6月于香港

# **Authors' acknowledgements**

We are grateful to the following who have so graciously helped with the publication of this series:

- ullet Our publisher, 侯明女士 who trusted our ability and expertise in the field of Chinese language teaching and learning.
- Editors, 尚小萌 and Annie Wang for their meticulous hard work and keen eye for detail.
- Graphic designers, 钟文君、周敏 for their artistic talent in the design of the series' appearance.
- 陆颖、于霆、刘雨歆、王茜茜 for their creativity and imagination in their illustrations.
- The art consultant, Arthur Y. Wang, without whose guidance the books would not be so visually appealing.
- 胡廉轲、华燕君 and Edward Qiu, who recorded the voice tracks that accompany this series.
- And finally, to our family members who have always given us generous and unwavering support.



第一单元	第一课	我们搬家了1
	第二课	我的房间14
	第三课	我的一日三餐26
第二单元	第四课	我秋天去北京38
	第五课	我生病了50
	第六课	我的宠物62
第三单元	第七课	我家附近有商场74
	第八课	我的新朋友86
	第九课	我给朋友打电话98
第四单元	第十课	我的新学校110
	第十一课	我喜欢学汉语122
	第十二课	我的爱好134

### 第1单元

# 我的一日三餐

### 生词 1

2 中 Chinese 中餐 Chinese food

zhōng cān xī cān wǒ dōu xǐ huan chī 3 西 Western 西餐 Western food 中餐、西餐,我都喜欢吃。

> **Grammar:** a) The object can be put in the front of a sentence for emphasis. b) Sentence Pattern: Object, Subject + Verb

● 快 fast 快餐 fast-food

⑤ 面(麵)wheat flour; noodles 面包 bread ⑥ 条 long narrow piece 面条 noodles

dàn jī dàn 8 蛋 egg 鸡蛋 egg

10 汁 juice 果汁 juice

① 或者 either; or 我喝牛奶或者果汁。

Grammar: "或者" is used in statements.

nǐ xǐ huan chī zhōng cān hái shi xī cān 12 还是 or 你喜欢吃中餐还是西餐?

Grammar: "还是" is used in questions.

rè gou re gou he gou 热狗 hotdog

bǐ ng bǐ sà bǐng bǐ sh bǐng bǐ sh bǐng 比萨(薩)饼 pizza

bǐ rú wǒ yì bān chī kuài cān bǐ rú rè gǒu sān míng zhì bǐ sà bǐng 比如 for example; such as 我一般吃快餐,比如热狗、三明治、比萨饼。

stir-fry 炒面 fried noodles

19 饭 cooked rice 炒饭 fried rice

盒 box 盒饭 box meal

# 模仿例子, 编对话

## 例子:

A: 你喜欢吃中餐还是西餐?

B: 中餐、西餐, 我都喜欢吃。

### 你可以用 -

a) 你早饭吃面包还是鸡蛋?

b) 你会做炒面还是炒饭?

c) 你想吃热狗还是三明治?

d) 你明天穿短裤还是裙子?

e) 你家住在十楼还是十一楼?



三明治 比萨饼










26


# 2 用所给结构看图说话

结构: 我晚饭吃炒面或者炒饭。






午饭




早上



晚饭



下午



早饭



# 3 听课文录音,回答问题

- 1) 周冰每天都吃早饭吗?
- 2) 她早饭吃什么? 喝什么?
- 3) 她午饭一般吃快餐还是中餐?
- 4) 她经常吃什么快餐?

- 5) 她晚饭吃什么?
- 6) 她喜欢吃中餐还是西餐?
- 7) 她会做饭吗?
- 8) 她想学做饭吗?

# 课文1

nǐ měi tiān dōu chī zǎo fàn ma 周冰, 你每天都吃早饭吗?

对,我每天都吃。

你早饭吃什么?

wǒ chī miàn bāo jī dàn hē niú nǎi huò zhě guǒ zhī 我吃面包、鸡蛋,喝牛奶或者果汁。

wǔ fàn ne 午饭呢?

wǒ yì bān chī kuài cān bǐ rú rè gǒu sān míng zhì bǐ 我一般吃快餐,比如热狗、三明治、比 sà bǐng wǒ yǒu shí hou yě chī zhōng cān bǐ rú miàn tiáo 萨饼。我有时候也吃中餐,比如面条、 chǎo fàn hé fàn wǒ jīng cháng hē kě lè hé guǒ zhī 炒饭、盒饭。我经常喝可乐和果汁。

nǐ men jiā wǎn fàn chī shén me 你们家晚饭吃什么?

中餐、西餐,我们都吃。

nǐ xǐ huan chī zhōng cān hái shi xī cān 你喜欢吃中餐还是西餐?

zhōng cān xī cān wǒ dōu xǐ huan chī中餐、西餐,我都喜欢吃。

nǐ huì zuò fàn ma 你会做饭吗?

wǒ bú huì dàn shì wǒ xiǎng xué wài pó nín jiāo wǒ zuò chǎomiàn ba 我不会,但是我想学。外婆,您教我做炒面吧!



# 4角色扮演

Fill in what you eat and drink for your three meals in a day. Complete the conversation below.

例子:

周冰: 你每天都吃早饭吗?

你:对,我每天都吃。你呢?

周冰: 我也每天都吃早饭。我早饭吃

面句、鸡蛋、喝牛奶或者果汁。

你早饭吃什么?

你: 我早饭吃……

周冰: 你午饭吃什么?



你可以用

zhōu

a) 粥 porridge; congee

b) 包子 steamed stuffed bun

c) 酸奶 yoghurt

mĭ fàn

d) 米饭 cooked rice

e)汤 soup

f) 牛排 beef steak

g) 炒菜 stir-fried dish

zhēng yú

h) 蒸鱼 steamed fish

i) 土豆 potato

hú luó bo j)胡萝卜 carrot

周冰的一日三餐	你的一日三餐
早饭:面包、鸡蛋、牛奶/果汁	早饭:
午饭:快餐(热狗/三明治/比萨饼)中餐(面条/炒饭/盒饭)	午饭:
晚饭:中餐/西餐	晚饭:

生词 2

① 酸 sour 酸奶 yoghurt

ròu zhū ròu niú ròu 4 肉 meat 猪肉 pork 牛肉 beef

wǒ zuì xǐ huan chī ròu 5 最 most 我最喜欢吃肉。

pái zhū pái wǒ zhōng wǔ jīng cháng chī zhū pái fàn hé niú ròu fàn ⑥ 排 ribs 猪排 pork chop 我中午经常吃猪排饭和牛肉饭。

米 rice 米饭 cooked rice

8 菜 dish 炒菜 stir-fried dish

tāng wǒ men chī mǐ fàn chǎo cài zhēng yú hái hē tāng ⑪ 汤(湯) soup 我们吃米饭、炒菜、蒸鱼,还喝汤。

12 粥 porridge: congee

bāo zi 包子 steamed stuffed bun

zhōu mò wǒ men jiā zǎo fàn yì bān hē zhōu chī bāo zi 周末,我们家早饭一般喝粥,吃包子。

zǒng zǒng shì zhōng wǔ wǒ men zǒng shì qù yì jiā shàng hǎi fàn diàn chī fàn lb 总(總) always 总是 always 中午我们总是去一家上海饭店吃饭。

fàn cài

15 饭菜 meal

16 好吃 delicious

tā men zuò de fàn cài hèn hǎo chī 他们做的饭菜很好吃。

Grammar: Pattern: ( Noun + Verb ) + 的 + Noun

1 那里 there

nà li de xiǎolóng bāo zuì hǎo chī

18 笼(籠) steamer 小笼包 small steamed meat dumplings 那里的小笼包最好吃。

30